S1150 & S1250 Series Exit Devices

Classic Product

Certification & Compliance: 💍

- ANSI/BHMA A156.3, Grade 1
- ANSI A117.1 Accessibility Code
- Underwriters Laboratories (UL and CUL) listed for accident hazard (panic) standard.
- Fire Exit hardware for hollow metal doors,
 UL and CUL listed for 3 hour, A label and lesser doors, Prefix "F" before part number.
- Fire Exit hardware for wood doors, listed up to 1-1/2 hour, B label doors.
- All exit devices comply with life safety code NFPA 101.
- All fire rated devices comply with fire door and window code NFPA80.





General Specifications:

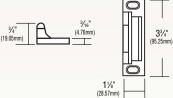
•	S1150	S1250 Non-ferrous alloy	
Chassis & Cover	Non-ferrous alloy		
End caps	Metal	Metal	
Doors	1-3/4" (44.45mm) thick wood or hollow metal 3-3/4" minimum stile for single doors 3-1/2" (88.90mm) minimum stile for double doors 4-1/2" (114.3mm) minimum stile 4-5/8" for fire-labeled devices		
Handing	Reversible	Reversible	
Dogging	Allen-type key standard, Allen-type key standard, cylinder available. cylinder available.		
Top/Bottom Bolts/ Latchbolt	Brass 1/2" (12.7mm) throw top, 3/4" (19.05mm) bottom	3/4" (19.05mm) throw, stainless steel	
Throughbolts	Order separately	Order separately	
Rail Assembly Steel		Steel	
Rail Size	Furnished standard for doors up to 36", can be cut down to accommodate 32" doors. Alternate rail sizes available for narrow or wide doors	Furnished standard for doors up to 36", can be cut down to accommodate 32" doors. Alternate rail sizes available for narrow or wide doors	
Rods	90"–extension kits available	N/A	
rim See trim page 105		See trim page 105	
Finishes	AL, BRZ, LBZ (sprayed finishes)	AL, BRZ, LBZ (sprayed finishes)	



S1150 & S1250 Series Exit Devices

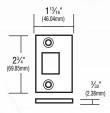
Classic Product

Strikes – S1150 Series:



Standard & Fire Rated Top Strike - S646

Surface applied top strike. No mortise required. Nylon Coated. Furnished standard.



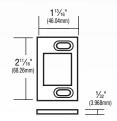
Fire Rated Bottom Strike - S655

Standard for FS1150. Flush mounted, stainless steel. Furnished with expansion shields.

2½" (63.5mm) 9½" (14.29mm) (9.525mm)

Standard Bottom Strike - S23

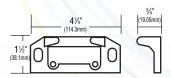
S23 bottom Strike surface applied to threshold or floor. Black nylon coated, furnished standard.



Sliding Bottom Bolt - S43

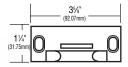
Alternate bottom strike for SVR.

Strikes - S1250 Series:



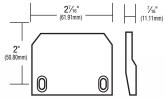
Fire Rated Surface Strike - S24

Surface applied nylon coated for fire labeled S1250



Standard Surface Strike - S38

Surface applied furnished standard.



Double Door Strike - S36

Strike for double doors without mullion.

Parts:

T di Co	
Chassis Covers, End Caps & Dogging Key	Part No.
Chassis cover for 1150	28-0018
Chassis cover for 1250	28-0013
End cap for 1150 & 1250	28-0012
End cap mounting bracket	68-0080
Dogging Key	97-0001
Rail Assemblies – Standard Rail, Sprayed Finish	
24"- 32" Doors	PR-24
32-1/4"- 36" Doors	PR-36
36-1/4"- 48" Doors	PR-48
Add "F" prefix for fire rated	
Rail Assemblies – Rail with Cylinder Dogging, Sprayed Finish	
24"- 32" Doors	PR-24 CD
32-1/4"- 36" Doors	PR-36 CD
36-1/4"- 48" Doors	PR-48 CD
Extension Rod Kit for S1150 Series	
18 inch	VRX-18
24 inch	VRX-24



S1150 & S1250 Series Exit Devices

Classic Product

S1150 & S1250 Exit Device Trim:

Matching trim available to complement: cylindrical locks mortise locks, exit devices, and alarms.

Functions:

Passage – Trim always operative.

Storeroom – Key retracts latch, key removable only when trim is locked.

Classroom – Key locks/unlocks trim.

Ordering Information:

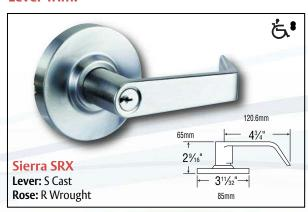
Trim Type	Passage	Storeroom	Classroom	
Lever	SRX01	SRX82	SRX87	
Ball Knob	BD01	BD12	BD17	
Tudor Knob	TA01	TA12	TA17	
Plate	SF01	SF12	n/a	

Finish:

Knobs: US3, US4, US10, US10B, US26, US26D

Levers: US26D, US10B Plate: AL, BRZ

Lever Trim:



Knob Trim:





Plate Trim:



Lever Trim Cover Plate:



- Specify finish
- Order with new style exit device

